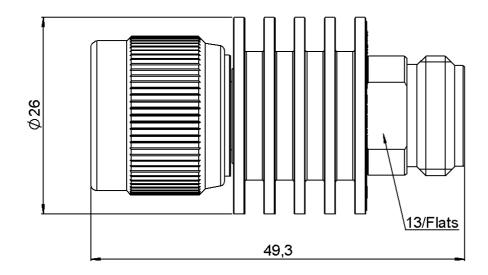
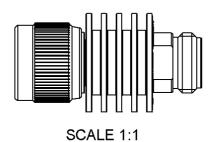
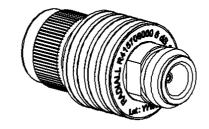
N ATTENUATOR 6 DB 8 GHZ 12W

R415.706.000

Series: ATTENUATOR







All dimensions are in mm.



COMPONENTS	MATERIALS	PLATING(μm)
BODY MALE CENTER CONTACT FEMALE CENTER CONTACT OUTER CONTACT INSULATOR GASKET SUBSTRATE RESISTOR OTHERS PARTS	BRASS BRASS BERYLLIUM COPPER BRASS PTFE SILICONE RUBBER ALUMINIUM NITRIDE THIN FILM ALUMINIUM	NICKEL 5 GOLD 2.5 OVER NICKEL 1 GOLD 2.5 OVER NICKEL 2.5 NICKEL 2 BLACK ANODIZATION

Issue: 0829 /

In the effort to improve our products, we reserve the right to make changes judged to be necessary.



N ATTENUATOR 6 DB 8 GHZ 12W

R415.706.000

Series: ATTENUATOR

ELECTRICAL CHARACTERISTICS

Frequency (GHz)	DC - 4	4 - 8
V.S.W.R (≤)	1.15	1.25
Deviation(±dB)	0.30	0.30

DC - 8	GHz
50	Ω
6	dB
250	W
12	W (Free Air Cooled)
	W (Conduction Cooled)
	50

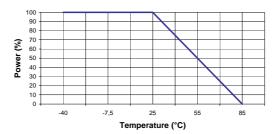
MECHANICAL CHARACTERISTICS

Connectors	N	Male Female	MIL-C 39012
Weight	67,4900 g		

ENVIRONMENTAL CHARACTERISTICS

Operating temperature range	-55 /+125 °C
Storage temperature range	-55 /+125 °C

Power derating Versus temperature



SPECIFICATION

OTHER CHARACTERISTICS

Issue: 0829

In the effort to improve our products, we reserve the right to make changes judged to be necessary.

